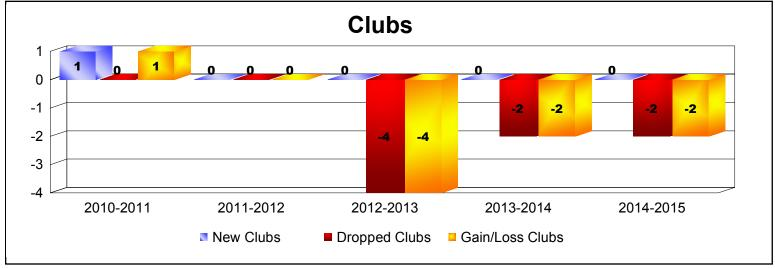
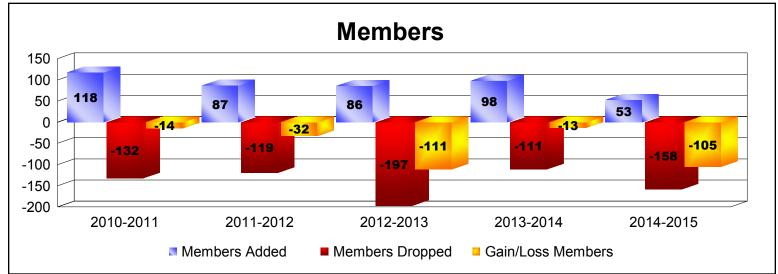
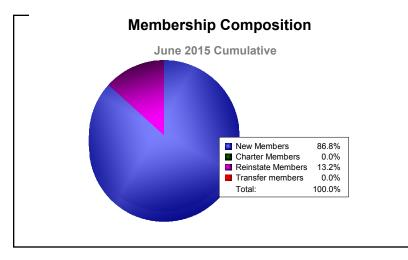
District 1 G

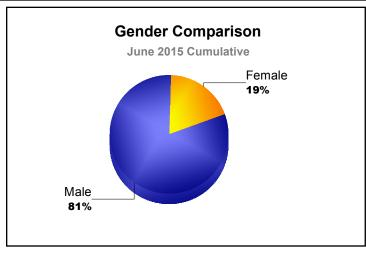
As of June 2015 Cumulative

Year	New Clubs	Dropped Clubs	Gain/ Loss Clubs	New Members	Charter Members	Reinstate Members	Transfer Members	Total Member Added	Total Members Dropped	Gain/ Loss Members
2010-2011	1	0	1	88	27	2	1	118	-132	-14
2011-2012	0	0	0	82	0	3	2	87	-119	-32
2012-2013	0	-4	-4	75	0	4	7	86	-197	-111
2013-2014	0	-2	-2	80	0	16	2	98	-111	-13
2014-2015	0	-2	-2	46	0	7	0	53	-158	-105
Average	0	-2	-1	74	5	6	2	88	-143	-55









MBR0065 Page 1 of 1 7/23/2015 9:07:07AM